## TAYLOR KING



#### L291-SERIES TOP GUN HOME THEATER

Overall: h41 d43 on most pieces width varies Inside: d22 ah25.5 sh22.5 Wall Clearance: Zero Full Extension: 68

Attached backs-loose not available / Removable Aluminum cupholders (choice of colors: Ebony or Nickel) / Naples bun feet / Connectors / Requires a power outlet. Plug directly into an outlet or surge protected power strip. Do not use an extension cord or regular power strip. / Rechargeable battery optional

As Shown: L291-11ZM LAF Chair / L291-01ZM Chair / L291-12ZM RAF Chair Available in fabric. No nails standard.



### L292-SERIES TOP GUN HOME THEATER

Overall: h41 d43 on most pieces width varies Inside: d22 ah25.5 sh22.5 Wall Clearance: Zero Full Extension: 69

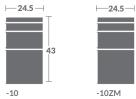
1/2" nails head-to-head / Removable Aluminum cupholders (choice of colors: Ebony or Nickel) / Semi-attached, knife edge back cushions / Loose back cushions are not available / Connectors / Requires a power outlet. Plug directly into an outlet or surge protected power strip. Do not use an extension cord or regular power strip. / Rechargeable battery optional

As Shown: L292-11ZM LAF Chair / L292-01ZM Chair / L292-12ZM RAF Chair Options Shown: 1/2" Natural Brass nail color. Available in fabric. No nails standard.

#### WWW.TAYLORKING.COM

# TAYLOR KING

DIAGRAMS NOT TO SCALE.



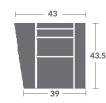
ARMLESS CHAIR STATIONARY



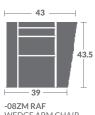


\_\_\_\_





-07ZM LAF WEDGE ARM CHAIR



WEDGE ARM CHAIR



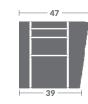
-17ZM LAF

WEDGE ARM CHAIR

435 -32 -18ZM RAF

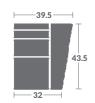
-35.5





-48ZM RAF WEDGE ARM CHAIR

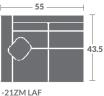




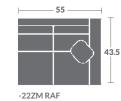
-58ZM RAF WEDGE ARM CHAIR



-20ZM ARMLESS LOVESEAT



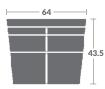
LOVE SEAT (1) 19" PILLOW STANDARD ONLY LEFT RECLINES



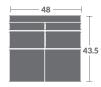
LOVE SEAT (1) 19" PILLOW STANDARD ONLY RIGHT RECLINES



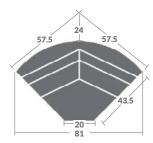
CORNER CHAIR (1) 19" PILLOW STATIONARY



-29 ANGLE ARMLESS LOVE SEAT STATIONARY



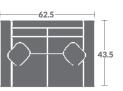
-20 ARMLESS LOVESEAT STATIONARY



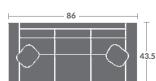
-25QTR QUARTER TURN STATIONARY



CHAIR



-027M LOVESEAT (2) 19" PILLOWS STANDARD



#### **IMPORTANT**

A DIAGRAM OUTLINING INDIVIDUAL PLACEMENT OF CHAIRS IN EACH ROW MUST BE SUBMITTED BEFORE AN ORDER IS PLACED INTO PRODUCTION. THIS ENSURES PROPER PLACEMENT OF CONNECTORS, AND CONFIRMS THAT THE CORRECT PIECES HAVE BEEN ORDERED FOR EACH ROW OF THEATER SEATING.



43.5

3.5 -57ZM LAF WEDGE ARM CHAIR



(2) 19" PILLOWS STANDARD LEFT AND RIGHT SEAT RECLINE